

Comfort. By design

# the fire collection

the widest range of electric fires and now including a range of solid fuel stoves



# **SCDimplex**®

### Why Dimplex Electric Fires?

There is nothing quite like a fire – it creates a wonderful feeling of comfort and cosiness.

And with a Dimplex electric fire you can enjoy these benefits at a flick of a switch. And installation is easy with none of the cost and siting constraints associated with flue and gas connections and no need for annual servicing either. All Dimplex electric fires come complete with a fitted plug and many don't even require a fireplace. You simply plug-in and go!\*

No one has more experience in this market than Dimplex – we have been manufacturing fires for 60 years and can now offer a wide choice of effects. Office is the world's best selling electric flame effect and we have recently introduced pti-must, the first three-dimensional electric smoke and flame effect. In addition to this, for those looking for a truly modern effect we have the Living Art range with TFT display.

At Dimplex safety is always a priority too, so all our electric fires have the added reassurance of BEAB approval\*\* which means they have been produced to the most stringent safety requirements for domestic electrical appliances.

- \* wall mounted fires require some installation. Opti-myst range requires water to be added
- \*\* approved or waiting approval at time of printing

#### New Solid Fuel Range

As well as our famous electric fires, we now offer a range of solid fuel stoves. Designed to suit both traditional and more contemporary settings, all are manufactured to a very high standard to provide many years of heat, comfort and satisfaction, all with the backing and support expected from a well known brand.

There are four models in the range, including an ultra efficient model which is Defra approved to burn wood in UK smoke control areas.





### choosing your fire

Opti-myst® Range	Pages 4-14	
The most realistic flame and smoke effect ever seen in an electric fire.		
Living Art	Page 15	A CONTRACTOR OF THE PARTY OF TH
A completely new concept that combines electric fire technology and art.		1000
Optiflame® Wall Mounted Fires	Pages 16–23	
A stunning range of contemporary designs.		
	Pages 24-43	
A range of contemporary and traditional fires that, subject to model, will inset into fireplace openings, the wall or a suitable fire surround. Many models can also be freestanding with spacer kit supplied.		
	Pages 44-47	
Four totally different 'inset' style fires, which can be fitted against any flat wall.		
	Pages 48-51	
Impressively authentic, this is a range of modern and traditional stove style fires that can be used almost anywhere.		
	Pages 52-57	
A range of traditional and modern surrounds, which include an Optiflame® fire, for a complete fireplace in an instant.		
	Page 58	
A range of three pre-assembled surrounds ready for use with most inset Optiflame® fires.		
	Page 59	
A range of traditional radiant fires.		
	Page 60-63	
A range of high quality, great value multi-fuel stoves.		
	Pages 64–67	
See these pages for detailed specifications and our range of accessories.		

## Introducing opti-myst

a revolution in electric fire technology

Dimplex, creators of the world's best-selling electric flame effect Optiflame®, now bring you another stunning flame effect – Opti-myst®. Deceptively real, Opti-myst® will captivate you from the moment you see it.

Using unique state-of-the-art technology, Dimplex has created the most realistic flame and smoke effect ever seen in an electric fire – an illusion so effective that we challenge you to distinguish it from the real thing.

The fully 3-dimensional effect uses established ultrasonic technology adapted from commercial applications to create an ultra-fine water mist that is illuminated to create the 'flames' and 'smoke'. Some models also feature Optiglo® glowing logs and shimmering ashbed, to produce an effect that surpasses all expectations for realism in an electric fire. See it and believe it!





# Albany inset fire



#### Albany Opti-myst® Inset Fire

- Opti-myst® flame and smoke effect
- Multiple worldwide patents pending
- Fully variable flame and smoke intensity control
- Silent flame and smoke effect operation
- Dichroic Xenon bulbs with extended life
- 1.3 litre easy refill water tank
- Optiglo® glowing logs
- Concealed 1.5kW fan heater
- Remote control
- Opti-myst® effect can be used independently of heat
- Virtually maintenance-free
- Model no. ABN15

NB. Horizontal trim piece shown below fire forms part of surround and is not supplied with the fire.

**Product Dimensions** 

Please see pages 64-65

†Surround not available

### **Piermont**



- Opti-myst® flame and smoke effect
- Multiple worldwide patents pending
- Fully variable flame and smoke intensity control
- Silent flame and smoke effect operation
- Dichroic Xenon bulbs with extended life
- 1.3 litre easy refill water tank
- Glowing logs
- 1kW and 2kW heat selection from concealed fan heater
- Opti-myst® effect can be used independently of heat
- Virtually maintenance-free
- Black finish
- Model no. PMN20



#### **Product Dimensions**

Please see pages 64 and 65



### Delaware



- Modern stove with large picture window
- Multiple worldwide patents pending
- Opti-myst® smoke and flame effect
- Fully variable flame and smoke intensity control
- Silent flame and smoke effect operation
- 180° flame and smoke viewing angle
- Dichroic Xenon bulbs with extended life
- 1.3 litre easy refill water tank
- Optiglo® glowing logs with shimmering ash bed
- 1kW and 2kW heat selection from concealed fan heater
- Comes with remote control and thermostat
- Opti-myst® effect can be used independently of heat
- Virtually maintenance-free
- Finished in black
- Model no. DWR20

#### **Product Dimensions**

Please see pages 64 and 65

### Cadogan



- Opti-myst® flame and smoke effect
- Multiple worldwide patents pending
- Fully variable flame and smoke intensity control
- Silent operation
- 180° flame and smoke viewing angle
- Dichroic Xenon bulbs with extended life
- 2 litre easy refill water tank
- Optiglo® glowing logs with shimmering ash bed
- 1 and 2kW heat selection from concealed fan heater
- Opti-myst® effect can be used independently of heat
- Thermostat
- Remote control
- Virtually maintenance-free
- Traditionally styled stove design
- Model no. CGN20

NB. Allow 300mm clearance on both sides of the stove so that the doors can be opened fully.

#### **Product Dimensions**

Please see pages 64 and 65



Remote control





### Cassington



- Opti-myst® flame and smoke effect
- Multiple worldwide patents pending
- Fully variable flame and smoke intensity control
- Silent operation
- 180° flame and smoke viewing angle
- Dichroic Xenon bulbs with extended life
- 2 litre easy refill water tank
- Optiglo® glowing logs with shimmering ash bed
- 1 and 2kW heat selection from concealed fan heater
- Opti-myst® effect can be used independently of heat
- Thermostat
- Remote control
- Virtually maintenance-free
- Contemporary-style stove design
- Model no. CSN20

NB. Allow 300mm clearance on both sides of the stove so that the doors can be opened fully.

#### **Product Dimensions**

Please see pages 64 and 65



Remote control

### Charlotte




- Opti-myst® flame and smoke effect
- Multiple worldwide patents pending
- Fully variable flame and smoke intensity control
- Silent flame and smoke effect operation
- Dichroic Xenon bulbs with extended life
- 1.3 litre easy refill water tank
- Glowing logs
- 1kW and 2kW heat selection from concealed fan heater
- Opti-myst® effect can be used independently of heat
- Virtually maintenance-free
- Available in a choice of finish:
   CRT20BR brass effect and
   CRT20AB antique brass effect

#### **Product Dimensions**

Please see pages 64-66

†Surround not available





### **Product Dimensions**

Please see pages 64-66

†Surround not available

### Chesford



- Opti-myst® flame and smoke effect
- Multiple worldwide patents pending
- Fully variable flame and smoke intensity control
- Silent operation
- 180° flame and smoke viewing angle
- Dichroic Xenon bulbs with extended life
- 1.3 litre easy refill water tank
- Optiglo® glowing logs with shimmering ash bed
- 1kW and 2kW heat selection from concealed fan heater
- Opti-myst® effect can be used independently of heat
- Thermostat
- Remote control
- Virtually maintenance-free
- Titanium effect finish
- Model no. CSD20

### **Product Dimensions**

Please see pages 64-66









### Cavendish



- Opti-myst® flame and smoke effect
- Multiple worldwide patents pending
- Fully variable flame and smoke intensity control
- Silent operation
- 180° flame and smoke viewing angle
- Dichroic Xenon bulbs with extended life
- 1.3 litre easy refill water tank
- Optiglo® glowing logs with shimmering ash bed
- 1kW and 2kW heat selection from concealed fan heater
- Opti-myst<sup>®</sup> effect can be used independently of heat
- Thermostat
- Remote control
- Virtually maintenance-free
- Brass effect finish
- Model no. CSH20

#### **Product Dimensions**

Please see pages 64-66



Remote control

### Brookline



- Opti-myst® flame and smoke effect
- Multiple worldwide patents pending
- Fully variable flame and smoke intensity control
- Silent flame and smoke effect operation
- Dichroic Xenon bulbs with extended life
- 1.3 litre easy refill water tank
- Glowing logs
- 1kW and 2kW heat selection from concealed fan heater
- Opti-myst® effect can be used independently of heat
- Virtually maintenance-free
- Black finish
- Model no. BKL20



**Product Dimensions** 

Please see pages 64-66

†Surround not available

# Mirored model



### Living Art

- Wall mounted TFT display units
- Compact flash card with choice of audio visual playback of 8 different continuous-loop moving scenes:
- the four seasons
- a roaring log fire
- a cosy coal fire
- a dying embers log fire
- a soothing aquarium
- In-built speakers
- Fully functional remote control giving scene selection, volume control and heat on/off operation
- Twin fan heaters
- Wall mounting only
- LVA191 has a landscape format, black finish and 1.1kW output
- LVA192 has a round format, mirror finish and 1.1kW output

### Moods at your fingertips

The LVA models have eight different scenes, each controlled by the stylish remote, giving total control of mood, sound and heat.



Remote control

















Product Dimensions
Please see page 67



LVA191

### SP9

- A contemporary flame effect fire designed for wall mounting
- Chassis can also be inset so that only the frame protrudes
- Remote control for armchair selection of on/off, heat output and flame effect light levels
- Optiflame® log effect
- Large white pebble bed available as optional extra (part no. SP9001).
   See page 67 for details
- Black finish
- Unique "smart" heated glass
- Radiant and convected heat output of 420 Watts
- Model no. SP920

Opening requirements for recessed installation

H 676mm W 895mm D 150mm

#### **Product Dimensions**



SP9 with optional pebbles





### SP16

- A contemporary flame effect fire designed for wall mounting
- Chassis can also be inset so that only the frame protrudes
- Remote control for armchair selection of on/off, heat and flame effect light levels
- Choice of two heat settings
- Optiflame® effect with Optiglo® glowing log bed
- Black finish
- Concealed fan heater gives output of 2kW
- Flame effect can be used independently of heat
- Model no. SP16

Opening requirements for recessed installation

1 520mm W 1143mm D 146mm

### **Product Dimensions**



Remote control


### SP8

- A contemporary flame effect fire designed for wall mounting
- Remote control for armchair selection of on/off, heat output and flame effect light levels
- Optiflame® large white pebble effect
- Log bed available as optional extra (part no. SP8001). See page 67 for details
- Silver finish with contrasting grey
- Fully concealed 2kW fan heater with remote and manual switching
- Choice of 1kW and 2kW fan heat settings
- Flame effect can be used independently of heat source
- Wall mounted only (cannot be recessed)
- Model no. SP820

#### **Product Dimensions**




SP8 with optional log fuel bed



Remote control





### Obsidian

- A contemporary flame effect fire designed for wall mounting
- Remote control giving armchair selection of on/off, heat output and flame effect light levels
- Choice of Optiflame® log and Optiflame® white pebbles (both supplied)
- Finished in black
- Fully concealed 2kW fan heater with remote and manual switching
- Choice of 1kW and 2kW heat settings
- Flame effect can be used independently of heat source
- Wall mounted only (cannot be recessed)
- Model no. OBS20

#### **Product Dimensions**



OBSIDIAN with pebbles



Remote control

### Ravello

- Open fronted contemporary fire with concealed 2kW fan heater
- Flame effect can be used independently of heat
- 2kW fan heater with electronic thermostat
- For use wall-mounted or inset
- Remote control
- Optiflame® effect with Optiglo® glowing log bed and white pebbles (both supplied)
- Black finish
- Model no. RVO20

Opening requirements for recessed installation

H 600mm W 410mm D 110mm

#### **Product Dimensions**



RAVELLO with pebbles





### Nardini

- Open fronted contemporary fire with concealed 2kW fan heater
- Flame effect can be used independently of heat
- Fan heater with choice of 1kW and 2kW heat settings
- For use wall-mounted or inset
- Thermostat
- Choice of Optiflame® log effect and Optiflame® white pebbles (both supplied)
- Black glass front
- Model no. NDN20

Opening requirements for recessed installation

#### **Product Dimensions**



NARDINI with pebbles

### Bach


- Glass fronted contemporary fire with concealed 2kW fan heater
- Flame effect can be used independently of heat
- Fan heater with choice of 1kW and 2kW heat settings
- For use wall-mounted or inset
- Thermostat
- Optiflame® log effect
- Dark grey frame with black front
- Remote control
- Model no. BCH20

Opening requirements for recessed installation

d 545mm ₩ 580mm D 120mm

**Product Dimensions** 





### Bizet

- Contemporary fire designed for use either wall-mounted or recessed
- Flame effect can be used independently of heat
- 2kW fan heater with a choice of 1kW and 2kW heat settings
- Thermostat
- Finished in silver grey with a reversible frame finished in gloss black and gloss white
- Remote control
- Optiflame® log effect
- Model no. BZT20

Opening requirements for recessed installation

580mm W 580mm D 120mm

### **Product Dimensions**



BIZET with white frame

### X1B

- Canopy free fire no protrusion from fan heater
- 1.5kW inset or freestanding fire with unique Optiflame® effect
- Electronic thermostatic control giving highly accurate room temperature control
- Designed to fit 16" and 18" fireplaces and all conventional flues
- Fits flat-to-wall with 70mm spacer (included)
- Manual or remote control giving armchair selection of on/off
- Coal and small white pebbles supplied as standard
- Flame effect can be used independently of heat source
- Model no. X1B

#### **Product Dimensions**

Please see pages 64-66
For details of surrounds, see back page



X1 Black with coals



Remote control





### X15

- Canopy free fire no protrusion from fan heater
- 1.5kW inset or freestanding fire with unique Optiflame® effect
- Electronic thermostatic control giving highly accurate room temperature control
- Designed to fit 16" and 18" fireplaces and all conventional flues
- Fits flat-to-wall with 70mm spacer (included)
- Manual or remote control giving armchair selection of on/off
- Coal and small white pebbles supplied as standard
- Flame effect can be used independently of heat source
- Model nos. X1S

Product Dimensions
Please see pages 64-66



X1 Silver with pebbles



Remote control

### Delius

- Stainless steel effect with chrome effect details and polished cast fret
- 2kW fan heater with choice of heat settings and thermostat
- Flame effect can be used independently of heat
- Designed to fit 16" and 18" fireplaces and all conventional flues
- Inset depth of just 55mm fully inset or can be used flat-to-wall using spacer provided
- Optiflame® effect with coal and white pebbles
- Model no. DLS20


### **Product Dimensions**

Please see pages 64-66
For details of surrounds, see back page



DELIUS with coals





### Aspen

- Inset fire with unique Optiflame® effect
- Supplied with pebbles and real coal
- 2kW fan heater with choice of two heat settings
- Flame effect can be used independently of heat
- Inset depth of just 55mm\* fully inset or can be used flat-to-wall using spacer provided
- Designed to fit 16" and 18" fireplaces and all conventional flues
- Stainless steel effect finish with brass effect details
- Model No. ASP20
- \* 55mm depth applies to series K and onwards; before series K inset depth is 115mm

#### **Product Dimensions**

Please see pages 64-66
For details of surrounds, see back page



ASPEN with coals

### Avola

- Inset fire with unique Optiflame® effect
- Supplied with pebbles and real coal
- 2kW fan heater with choice of two heat settings
- Flame effect can be used independently of heat
- Inset depth of just 55mm\* fully inset or can be used flat-to-wall using spacer provided
- Designed to fit 16" and 18" fireplaces and all conventional flues
- Stainless steel effect finish
- Model No. AVA20
- \* 55mm depth applies to series K and onwards; before series K inset depth is 115mm

Available while stocks last

### Product and Opening Dimensions

Please see pages 64-66

\*Plinth not supplied



AVOLA with pebbles





### Elda

- Inset fire with unique Optiflame® effect
- Supplied with pebbles and real coal
- 2kW fan heater with choice of two heat settings
- Flame effect can be used independently of heat
- Inset depth of just 55mm\* fully inset or can be used flat-to-wall using spacer provided
- Designed to fit 16" and 18" fireplaces and all conventional flues
- Stainless steel effect finish
- Model No. ELD20
- \* 55mm depth applies to series K and onwards; before series K inset depth is 115mm

### **Product and Opening Dimensions**

Please see pages 64-66



ELDA with pebbles

### Exbury

- Canopy free fire no protrusion from fan heater
- 1.5kW inset or freestanding fire with unique Optiflame® effect
- Electronic thermostatic control giving highly accurate room temperature control
- Designed to fit 16" and 18" fireplaces and all conventional flues
- Fits flat-to-wall with 70mm spacer (included)
- Manual or remote control giving armchair selection of on/off
- Real coals
- Flame effect can be used independently of heat source
- Choice of finishes:
   EBY15CH chrome effect
   EBY15 brass effect

### **Product Dimensions**

Please see pages 64-66

†Surround not available



Remote control





### Adagio

- Inset fire with unique Optiflame® effect
- Supplied with large white pebbles and real coal
- One piece cast front and frame
- 2kW fan heater with choice of two heat settings
- Flame effect can be used independently of heat
- Inset depth of just 55mm\* fully inset or can be used flat-to-wall using spacer provided
- Designed to fit 16" and 18" fireplaces and all conventional flues
- Choice of finishes:
   ADG20 polished cast iron
   finish with brass effect knob and
   stainless steel effect canopy
   ADG20BR polished brass effect
   with brass / chrome effect knob
   and black canopy
- \* 55mm depth applies to series K and onwards; before series K inset depth is 115mm

#### **Product Dimensions**

Please see pages 64-66



ADAGIO with coals





Product and Opening Dimensions
Please see pages 64-66



ADAGIO BRASS with pebbles

### Danesbury

- Inset fire with unique Optiflame® effect
- Supplied with real coal
- 2kW fan heater with choice of two heat settings
- Thermostat
- Flame effect can be used independently of heat
- Controls concealed beneath lift-up canopy
- Inset depth of just 55mm\* fully inset or can be used flat-to-wall using spacer provided
- Designed to fit 16" and 18" fireplaces and all conventional flues
- Choice of finishes:
   DAN20BR brass effect
   DAN20BL black
   DAN20AB antique brass effect
- \* 55mm depth applies to series K and onwards; before series K inset depth is 115mm



#### **Product and Opening Dimensions**

Please see pages 64-66
For details of surrounds, see back page



### Horton

- Inset fire with unique Optiflame® effect
- Supplied with real coal
- 2kW fan heater with choice of two heat settings
- Thermostat
- Flame effect can be used independently of heat
- Controls concealed beneath lift-up canopy
- Inset depth of just 55mm\* fully inset or can be used flat-to-wall using spacer provided
- Designed to fit 16" and 18" fireplaces and all conventional flues
- Choice of finishes:
   HTN20BR brass effect with
   black detail
   HTN20BL black with brass
   effect detail
   HTN20CH chrome effect with
   black detail
- \* 55mm depth applies to series K and onwards; before series K inset depth is 115mm

#### **Product and Opening Dimensions**

Please see pages 64-66





# Wynford

- Inset fire with unique Optiflame® effect
- Supplied with real coal
- 2kW fan heater with choice of two heat settings
- Flame effect can be used independently of heat
- Inset depth of just 55mm\* fully inset or can be used flat-to-wall using spacer provided
- Designed to fit 16" and 18" fireplaces and all conventional flues
- Choice of three finishes:
   WYN20AB antique brass effect
   finish
   WYN20BR brass effect finish
   with black detail
   WYN20CH chrome effect finish
   with black detail
- \* 55mm depth applies to series K and onwards; before series K inset depth is 110mm

#### **Product and Opening Dimensions**

Please see pages 64-66

†Surround not available or obsolete





# Loxley

- Canopy-free fire no protrusion from fan heater
- 1.5kW inset or freestanding fire with unique Optiflame® effect
- Supplied with real coals
- Fits flat-to-wall with 70mm spacer supplied
- 1.5kW fan heater with electronic thermostat
- Flame effect can be used independently of heat
- Remote control
- Brass effect finish
- Model no. LXY15

#### **Product and Opening Dimensions**

Please see pages 64-66

For details of surrounds, see back page



Remote control







# Chalbury

- Inset fire with unique Optiflame® effect
- Supplied with real coal
- 2kW fan heater with choice of two heat settings
- Flame effect can be used independently of heat
- Inset depth of just 55mm\* fully inset or can be used flat-to-wall using spacer provided
- Designed to fit 16" and 18" fireplaces and all conventional flues
- Choice of two finishes:
   CHB20CH chrome effect finish with black: CHB20BR brass effect finish with black
- \* 55mm depth applies to series K and onwards; before series K inset depth is 115mm

**Product and Opening Dimensions** 

Please see pages 64-66

For details of surrounds, see back page

# Gilmore

- Cast, polished one-piece fret and front
- 2kW fan heater with choice of heat settings
- Thermostat
- Designed to fit 16" and 18" fireplaces and all conventional flues
- Flame effect can be used independently of heat
- Inset depth of just 55mm fully inset or can be used flat-to-wall using spacer provided
- Optiflame® effect with real coal
- Model no. GMR20



#### **Product and Opening Dimensions**

Please see pages 64-66

\*Plinth not supplied

#### Carnevale

- Cast one-piece fret and front in polished brass effect finish
- 2kW fan heater with choice of heat settings
- Thermostat
- Designed to fit 16" and 18" fireplaces and all conventional flues
- Flame effect can be used independently of heat
- Inset depth of just 55mm fully inset or can be used flat-to-wall using spacer provided
- Optiflame® effect with real coal
- Model no. CNV20

Available while stocks last



#### **Product Dimensions**

Please see pages 64-66
For details of surrounds, see back page



# Ashington

- Inset fire with unique Optiflame® effect
- Supplied with real coal
- 2kW fan heater with choice of two heat settings
- Flame effect can be used independently of heat
- Inset depth of just 55mm\* fully inset or can be used flat-to-wall using spacer provided
- Designed to fit 16" and 18" fireplaces and all conventional flues
- Brass effect finish with black
- Model No. ASN20
- \* 55mm depth applies to series K and onwards; before series K inset depth is 115mm

# LONGBOURN shown in Be Modern surround<sup>1</sup>

# Product and Opening Dimensions Please see pages 64-66

For details of surrounds, see back page

# Product and Opening Dimensions Please see pages 64-66

†Surround now obsolete

# \_ongbourn

- Inset fire with unique Optiflame® effect with real coals
- Fits standard 16" and 18" fireplace openings and all conventional flues
- 2kW fan heater with choice of 2 heat settings plus thermostat control
- Comes with a spacer allowing fire to be fully inset or freestanding
- Flame effect can be used independently of heat source
- Model No. LBN20

# Detroit

- Freestanding fire with Optiflame<sup>®</sup> effect
- Supplied with white pebbles and real coals
- Fits flat-to-wall; no inset depth required
- 2kW fan heater with 2 heat settings
- Flame effect can be used independently of heat
- Black and chrome effect finish
- Shown with optional hearth pad model no. HPD001 (see page 66)
- Model no. DTT20





DETROIT with pebbles





#### Castillo

- Unique Optiflame® effect
- Freestanding and fits flat to wall
- Real coals and white pebbles supplied
- Chrome and satin silver effect
- 2kW fan heater with choice of 2 heat settings
- Compatible with hearth pad accessory HPD001 (see page 66)
- Flame effect can be used independently of heat source
- Model no. CST20

#### **Product Dimensions**

Please see pages 64-65



CASTILLO with coals

# Zamora

- Unique Optiflame® effect
- Freestanding and fits flat to wall
- Real coals and white pebbles supplied
- Black and chrome effect finish
- 2kW fan heater with choice of 2 heat settings
- Shown with optional hearth pad model no. HPD001 (see page 66)
- Flame effect can be used independently of heat source
- Model no. ZAM20

#### **Product Dimensions**



ZAMORA with pebbles





# Cheriton

- Freestanding fire with Optiflame® effect and real coals
- Designed to fit "flat to wall"; no inset depth required
- Black and brass effect finish
- 2kW fan heater with choice of 2 heat settings
- Compatible with hearth pad accessory HPD001 (see page 66)
- Flame effect can be used independently of heat source
- Model No. CHT20

#### Cheriton LE

- Low energy version of Cheriton has LED flame effect
- Running cost of 1p for 9 hours on effect only
- LED lifespan 100,000 hours
- Thermostat
- Remote control
- Model No. CHT20LE

#### **Product Dimensions**



CHERITON CHT20

# Stockbridge Black

- Authentic cast-iron style stove with glossy black finish
- Choice of Optiflame® with real coal and Optiflame® log effect in one model.
   Comes fitted with log fuel effect
   just change to coal as appropriate
- 1kW or 2kW fan heat selection
- Thermostat
- Remote control giving armchair selection of on/off heat output
- Flame effect can be used independently of heat source
- Compatible with hearth pad accessory HPD001 (see page 66)
- Model no. SKG20BL



STOCKBRIDGE BLACK with coals

#### **Product Dimensions**

Please see pages 64 and 65

<sup>†</sup>Plinth shown is not supplied



Remote control





# Rectory

- Cast-iron style stove finished in black
- Choice of unique Optiflame® effect with real coals and Optiflame® log effect in one model. Comes fitted with log fuel effect – just change to coal as appropriate
- 1kW or 2kW fan heat selection
- Opening door
- Thermostat control
- Remote control for armchair selection of on/off heat output and flame effect light levels
- Compatible with stove pipe accessory STP001 and hearth pad accessory HPD001 (See page 66)†
- Flame effect can be used independently of heat source
- Model no. REC20R

#### **Product Dimensions**

Please see pages 64 and 65

<sup>†</sup>Plinth shown is not supplied



Remote control

# Club

- Mid-sized cast-iron style electric stove
- Optiflame® log effect with the illusion of 'dying embers' even when switched off
- 2kW fan heater with choice of 2 heat settings
- Finished in matt black
- Remote control of on/off
- Compatible with stove pipe accessory STP001 and hearth pad accessory HPD001 (see page 66)
- Flame effect can be used independently of heat source
- Model no. CLB20R

#### **Product Dimensions**

Please see pages 64 and 65

<sup>†</sup>Plinth shown is not supplied



# Tangc

- Traditional 'cast iron' style stove in matt black finish
- Unique Optiflame® coal effect with real coals
- Choice of 1kW or 2kW fan heat settings
- Remote control of on/off
- Flame effect can be used independently of heat source
- Compatible with hearth pad accessory HPD001 (see page 66)
- Model no. TNG20R

#### **Product Dimensions**





# Springborne

- Compact stove designed to fit in or on a standard fireplace and hearth
- Optiflame® coal effect with real coal
- Opening doors
- 1kW or 2kW fan heat selection
- Black cast effect finish
- Remote control of on/off
- Compatible with hearth pad accessory HPD001 (see page 66)<sup>†</sup>
- Flame effect can be used independently of heat source
- Model no. SBN20R

#### **Product Dimensions**

Please see pages 64 and 65

†Plinth shown is not supplied



# Brayford

- Compact stove designed to fit in or on a standard fireplace and hearth
- Optiflame® log effect
- 1kW or 2kW fan heat selection
- Black cast effect finish
- Remote control of on/off
- Compatible with hearth pad accessory HPD001 (see page 66)<sup>†</sup>
- Flame effect can be used independently of heat source
- Model no. BFD20R

#### **Product Dimensions**

Please see pages 64 and 65

<sup>†</sup>Plinth shown is not supplied

# Multifire LE Suite

- Freestanding fire suite with integral Optiflame® fire
- Stone effect surround and dark grey fire
- Optiflame® LED effect with Optiglo® glowing log bed
- Concealed 1.2kW fan heater
- Remote control for armchair selection of on/off and heat selection
- Flame effect can be used independently of heat
- Running cost of approximately
   £2 per annum on effect only
- LEDs have expected lifespan of 100,000 hours
- Model no. MFS12LE



#### **Product Dimensions**



# Chadwick Suite

- Freestanding suite with integral Optiflame<sup>®</sup> fire
- Stone effect surround and dark grey fire
- 1.2kW fan heater
- Flame effect can be used independently of heat
- Optiflame® log effect
- Model no. CDW12WW

#### **Product Dimensions**

# Mozart Suite

- Free-standing suite with integral Optiflame® log fire
- Surround has stone-effect finish with black marble-effect back panel
- 2kW fan heater with choice of heat settings
- Concealed controls
- Flame effect can be used independently of heat
- Choice of finishes: MZT20 stone effect finish surround with black marble effect back panel; MZT20BL gloss black surround with black marble effect back panel and black fire





#### **Product Dimensions**



#### Dillon LE Suite

- Freestanding suite with integral Optiflame<sup>®</sup> fire
- Stone effect surround and black fire
- 2kW fan heater with 1kW and 2kW heat settings and thermostat
- Optiflame® effect with real coal and white pebbles and LED flame effect
- Running cost of only £2 per annum on effect only
- LEDs have an expected lifespan of 100,000 hours
- Flame effect can be used independently of heat
- Model no. DLN20LE

Available while stocks last

#### **Product Dimensions**

# Bexington LE Suite

- Freestanding suite with integral Optiflame® fire
- 2kW fan heater with 1kW and 2kW heat settings and thermostat
- Optiflame® effect with real coal and LED flame effect
- Flame effect can be used independently of heat
- Running cost of only £2 per annum on effect only
- LEDs have an expected lifespan of 100,000 hours
- Choice of two finishes: BXT20LE oak effect surround and brass effect fire; BXT20MHLE – mahogany effect surround and brass effect fire

BXT20LE - Available while stocks last



BEXINGTON Oak

**Product Dimensions** 





# Branscombe LE Suite

- Freestanding suite with integral Optiflame® fire
- Oak effect surround, black marble effect back panel and brass effect fire
- 2kW fan heater with 1kW and 2kW heat settings and thermostat
- Optiflame® effect with real coal and LED flame effect
- Flame effect can be used independently of heat
- Running cost of only £2 per annum on effect only
- LEDs have an expected lifespan of 100,000 hours
- Model no. BRM20LE

Available while stocks last

**Product Dimensions** 

# SURROUNDS

- Fully assembled surround, back panel and hearth, purpose designed for use with Dimplex Optiflame® fires
- No structural alterations needed as surround is freestanding – all you need is a flat wall and a power point for the fire
- For use with electric fires only

# Holwel

- Surround finished in maple effect with textured black back panel and hearth
- Compatible with all of the current Dimplex 16"/18" inset fires
- Model No. GDS1A

# Rockbourne

- Natural stone effect surround
- Compatible with all of the current Dimplex 16"/18" inset fires except Gilmore and Carnevale
- Model No. GDS3

#### **Ashmore**


- Surround finished in mahogany effect with textured cream back panel and hearth
- Compatible with all of the current Dimplex 16"/18" inset fires
- Model No. GDS1

#### **Product Dimensions**

Please see page 66







# LYMINGTON shown on metal hearth (not supplied)









# RADIANT BAR FIRES

# Lymington

- A free-standing fire with unique Optiflame<sup>®</sup> coal effect
- 2kW radiant heat, plus 0.7kW convected heat
- Flame effect can be used independently of heat source
- 'Economiser' control
- Finished in matt black with brass effect trim
- Model No. LYM28E

# Yeominster

- Traditional freestanding fire
- Flickering log effect
- 2kW radiant heat with 1kW/2kW heat selection
- Effect can be used independently of heat source
- Model No. YEO20

# Lyndhurs

- Stylish black canopy
- Flickering flame log effect
- 2kW of radiant heat with 'Economiser' control
- Effect can be used independently of heat source
- 0.7kW of thermostatically controlled convected heat
- Choice of heat settings
- Model No. 430RCE/B

# Theme

- Attractive cherry finish surround
- Flickering flame coal effect
- 2kW of radiant heat with 'Economiser' control
- Effect can be used independently of heat source
- 0.8kW convector with variable thermostat for background warmth
- Choice of heat settings
- Model No. 316CHE

# **Optima**

- Freestanding or wall-mounted
- Attractive cherry finish surround
- 2kW of radiant heat with 'Economiser' control
- Effect can be used independently of heat source
- Flickering flame coal effect
- Choice of heat settings
- Model No. 314CHE

**Product Dimensions** 

# Westcott 5

- Multi-fuel appliance suitable for burning wood and most approved, manufactured smokeless fuels
- Tested and approved to European Standard EN13240
- Tested heat output: 5.0kW (wood),
   5.3kW ("Ancit" fuel)
- Controllable secondary airwash to aid combustion and to help keep the door glass clean
- Suitable for top or rear flue
- Supplied with a choice of handles in black and in brushed steel
- Supplied with a heat-resistant mitten
- Model No. WST5
- Dimensions 540mm (H) 434mm (W) 336mm (D) Net weight 73kg

No requirement for additional room ventilation\*\*

Constructional hearth required

Minimum distance to combustible materials – Sides: 600mm
Rear: 400mm

Flue diameter - 125mm/5"

Efficiency – 79.7% (wood) 75.3% ("Ancit" fuel)

Maximum log length – 300mm

NB: refer to instructions for full details of specification and installation requirements. Installation should be carried out only by a suitably qualified individual and must comply with relevant Building Regulations

Product instructions and stockists can be found at www.dimplex.co.uk/fires

\*\*Additional ventilation is not required when the appliance is used for wood burning only and when a flue stabiliser is not fitted





# Westcott 8

- Multi-fuel appliance suitable for burning wood and most approved, manufactured smokeless fuels
- Tested and approved to European Standard EN13240
- Tested Heat output: 8.0kW (wood)
   8.1kW ("Ancit" fuel)
- Controllable secondary airwash to aid combustion and to help keep the door glass clean
- Suitable for top or rear flue
- Supplied with a choice of handles in black and in brushed steel
- Supplied with a heat-resistant mitten
- Model No. WST8
- Dimensions 554mm (H) 564mm (W) 309mm (D) Net weight 90kg

Constructional hearth required Minimum distance to combustible materials – Sides: 600mm

Rear: 480mm
Flue diameter – 150mm/6"

Efficiency – 76.6% (wood) 70.2% ("Ancit" fuel)

Maximum log length – 400mm

NB: refer to instructions for full details of specification and installation requirements. Installation should be carried out only by a suitably qualified individual and must comply with relevant Building Regulations

Product instructions and stockists can be found at www.dimplex.co.uk/fires

# Westcott 12

- Multi-fuel appliance suitable for burning wood and most approved, manufactured smokeless fuels
- Tested and approved to European Standard EN13240
- Tested heat output: 12.1kW (wood), 12.2kW ("Ancit" fuel)
- Controllable secondary airwash to aid combustion and to help keep the door glass clean
- Suitable for top or rear flue
- Supplied with a choice of handles in black and in brushed steel
- Supplied with a heat-resistant mitten
- Model No. WST12
- Dimensions 640mm (H) 670mm (W) 356mm (D) Net weight 136kg

Constructional hearth required Minimum distance to combustible materials – Sides: 600mm Rear: 600mm

Flue diameter – 150mm/6"

Efficiency – 73% (wood) 71% ("Ancit" fuel)

Maximum log length – 500mm

NB: refer to instructions for full details of specification and installation requirements. Installation should be carried out only by a suitably qualified individual and must comply with relevant Building Regulations

Product instructions and stockists can be found at www.dimplex.co.uk/fires





# Selborne

- Multi-fuel appliance which is approved for woodburning in smoke control areas\*
- Tested and approved to European Standard EN13240
- Tested heat output: 5.0kW (wood),
   4.8kW ("Pureheat" fuel)
- Steel and cast iron construction
- Controllable secondary airwash to aid combustion and to help keep the door glass clean
- Suitable for top or rear flue
- Slim profile allows use on lessdeep hearths without sacrificing a wide view of the fire
- Supplied with heat resistant mitten
- Model No. Selborne 5SE
- Dimensions 630mm (H) 610mm (W) 310mm (D)Net weight 84kg

No requirement for additional room ventilation

Minimum distance to combustible materials – Sides: 600mm Rear: 600mm

Flue diameter – 125mm/5"

Efficiency – 82% (wood) 77.6% ("Pureheat" fuel)

Maximum log length – 400mm

NB: refer to instructions for full details of specification and installation requirements. Installation should be carried out only by a suitably qualified individual and must comply with relevant Building Regulations

Product instructions and stockists can be found at www.dimplex.co.uk/fires

																								DAN20AB	ecr	INI	cai		Exclud	CITIC ding Liv d solid	ving A	rt fires
	<b>Adagio</b> ADG20, ADG20BR	<b>Albany</b> ABN15	<b>Ashington</b> ASN20	<b>Aspen</b> ASP20	<b>Avola</b> AVA20	<b>Bach</b> BCH20	<b>Bexington</b> BXT20LE, BXT20MHLE	<b>Bizet</b> BZT20	<b>Branscombe</b> BRM20LE	<b>Brayford</b> BFD20R	<b>Brookline</b> BKL20	<b>Cadogan</b> CGN20	<b>Carnevale</b> CNV20	<b>Cassington</b> CSN20	<b>Castillo</b> CST20	<b>Cavendish</b> CSH20	<b>Chadwick</b> CDWW12WW	Chalbury CHB20BR, CHB20CH	Charlotte CRT20BR, CRT20AB	Cheriton LE CHT20LE	Cheriton CHT20	Chesford CSD20	<b>Club</b> CLB20R	<b>uny</b> 3R, DAN20BL,	<b>Delius</b> DLS20	<b>Delaware</b> Dwr20	<b>Detroit</b> DTT20	<b>Dillon</b> DLN20LE	<b>Elda</b> ELD20	<b>Exbury</b> EBY15, EBY15CH	<b>Gilmore</b> GMR20	Horton HTN20BR, HTN20BL, HTN20CH
PRODUCT FEATURES																																
Heat source:																																
– Fan	✓	✓	1	1	1	✓	1	1	1	1	1	✓	1	1	1	1	1	1	1	1	1	✓	✓	1	1	1	1	✓	1	✓	1	✓
- Radiant / & convected																																
Choice of heat setting	1		1	1	1	1	1	/	1	1	1	1	1	1	1	1	Electronic stat	1	1	✓	1	/	1	1	1	1	✓	1	1	Electronic stat	1	1
LED flame effect							1		/											/								/				
Remote control		1				/		1		1		/		1		1				1		/	1			1				1		
Thermostat / Economiser (Econ)			1			/	1	1	/			/	1	1		1	1	1		1		/		1	1	1		1		1	1	1
Fitted plug	1	✓	1	1	1	✓	1	1	/	1	1	/	1	/	1	1	1	1	1	1	1	1	1	/	1	1	1	1	✓	1	1	1
Flame effect independent of heat <sup>†</sup>	1	1	1	1	1	✓	1	1	1	1	1	1	1	1	1	1	✓	1	1	✓	1	✓	1	1	1	1	1	✓	1	✓	1	✓
BEAB Approval ▲	1	✓	1	1	1	✓	1	1	1	1	1	✓	1	1	1	1	1	1	1	1	1	✓	1	1	1	1	1	1	✓	✓	✓	1
FLAME / FUEL EFFECT																																
Optiflame® real coals (or coal effect)	<b>√</b>		1	1	1		1		<b>√</b>				<b>√</b>		1			1		✓	1			1	1		1	<b>√</b>	1	1	1	1
Optiflame® log effect (or flicker log)						✓		1		1							✓						1									
Optiflame® pebbles/white pebbles	(WH)		<b>✓</b> WH		1	✓									<b>√</b> WH										<b>✓</b> WH		<b>√</b> WH	<b>√</b> WH	1			
Opti-myst® log effect		✓									1	✓		1		1			1			✓				1						
Optiglo® glowing log bed		✓										✓		✓		1						✓				1						•
TECHNICAL DETAILS																																
Туре	INSET	INSET	INSET	INSET	INSET	WM+INSET	SUITE	WM	SUITE	STOVE	INSET	STOVE	INSET	STOVE	FS	INSET	SUITE	INSET	INSET	FS	FS	INSET	STOVE	INSET	INSET	STOVE	FS	SUITE	INSET	INSET	INSET	INSET
Total output (kW)	2.0	1.5	2.0	2.0	2.0	2.0	2.0	2.0	2.0	2.0	2.0	2.0	2.0	2.0	2.0	2.0	1.2	2.0	2.0	2.0	2.0	2.0	2.0	2.0	2.0	2.0	2.0	2.0	2.0	1.5	2.0	2.0
Power consumption effect only (Watts)	130	212	130	130	130	130	14	130	14	130	212	262	130	262	130	212	130	130	212	14	130	212	130	130	130	212	130	14	130	130	130	130
PRODUCT DIMENSIONS #(mm)																																
Height	635	703	618	617	617	600	900	621	950	545	657	713	620	707	665	657	915	618	620	682	682	657	597	620	617	820	665	950	617	583	620	621
Width	516	625	526	520	514	696	990	750	1070	440	590	668**	521	606**	603	590	934	526	530	639	639	590	510	518	520	482	603	1070	514	519	521	521
Total depth (max)	185	273	171	162	162	183	290	183	250	310	310	423	161	399	226	310	297	165	360	194	194	310	340	170	180	400	226	250	162	204	165	170
Depth of inset (where applicable)	55*	273	55*	55*	55*	~	-	~	-	-	160	-	55 <sup>*</sup>	-	-	160	-	55*	160	-	-	160	-	-	55*	-	-	-	55*	70	55 <sup>*</sup>	55*

# **Technical Specification**

(Excluding Living Art fires and solid fuel stoves)

	Longbourn LBN20	Loxley LXY15	Lymington LYM28E	Lyndhurst 430RCE/B	<b>Mozart</b> MZT20, MZT20BL	Multifire LE Suite MFS12	<b>Nardini</b> NDN20	<b>Obsidian</b> OBS20	Optima 314CHE	<b>Piermont</b> PMN20	<b>Ravello</b> RVO20	Rectory REC20R	SP16	SP820	SP920	<b>Springborne</b> SBN20R	Stockbridge Black SKG20BL	<b>Tango</b> TNG20R	<b>Theme</b> 316CHE	Wynford WYN20BR, WYN20CH, WYN3	X1 Black X1B	X1 Silver	<b>Yeominster</b> YEO20	<b>Zamora</b> ZAM20	
PRODUCT FEATURES																									
Heat source:																									#
– Fan	1	1			✓	1	1	✓		✓	✓	✓		✓		1	✓	✓		✓	1	✓		✓	
- Radiant / & convected			✓	✓					Radiant				✓		✓				✓				1		
Choice of heat setting	1	Electronic stat	1	1	1	Electronic stat	1	1	1	1	1	✓	1	1		1	1	1	1	1	Electronic stat	Electronic stat	1	1	
LED flame effect						1																			
Remote control		1				1	1	1			1	1	/	1	1	1	1	1			1	1			
Thermostat / Economiser (Econ)		1	Econ	Econ		1	1		Econ		1	1					1		Econ		1	/			
Fitted plug	1	1	1	1	1	1	1	1	1	1	1	1	1	1	1	1	1	1	1	1	1	/	1	1	
Flame effect independent of heat <sup>†</sup>	1	1	1	1	1	1	1	1	1	1	1	1	1	1		/	1	1	1	1	1	/	1	1	
BEAB Approval ▲	✓	1	1	1	1	1	1	1	1	1	1	1	1	1	1	1	1	1	1	1	1	1	1	1	4
FLAME / FUEL EFFECT																									
Optiflame® real coals (or coal effect)	1	1	Effect						Flicker			1				1	1	1	Flicker	1	1	1		1	1
Optiflame® log effect (or flicker log)				Flicker	1	1	1	1			1	1	1		1		1						Flicker		
Optiflame® pebbles / white pebbles (WH)							<b>✓</b> WH	<b>✓</b> WH			<b>√</b> WH			<b>√</b> WH							<b>✓</b> WH	<b>✓</b> WH		<b>√</b> WH	
Opti-myst® log effect							1			1															
Optiglo® glowing log bed						1						1		1											
TECHNICAL DETAILS																									*
Туре	INSET+FS	INSET	FS	FS	SUITE	SUITE	WM+INSET	WM	FS/WM	STOVE	WM+INSET	STOVE	WM+INSET	WM	WM+INSET	STOVE	STOVE	STOVE	FS	INSET	INSET+FS	INSET+FS	FS	FS	
Total output (kW)	2.0	1.5	2.7	2.7	2.0	2.0	2.0	2.0	2.0	2.0	2.0	2.0	0.5	2.0	0.4	2.0	2.0	2.0	2.8	2.0	1.5	1.5	2.0	2.0	
Power consumption effect only (Watts)	130	130	130	120	130	18	130	140	120	212	140	130	300	140	300	130	130	130	130	130	130	130	60	130	*
PRODUCT DIMENSIONS#(mm)																									
Height	620	583	690	680	857	880	620	605	540	650	620	665	650	675	696	545	640	545	610	620	582	582	395	665	^
- 3 -																									
Width	521	519	720	710	920	1140	700	700	775	540	700	540	1200	578	1010	440	620	440	775	520	519	519	631	603	
•	521 240	519 204	720 275	710 225	920 375	1140 330	700 152	700 154	775 215	540 370	700 153	540 375	1200 182	578 181	1010 168	440 310	620 390	440 310	775 265	520 155	519 198	519 198	631 214	603 226	

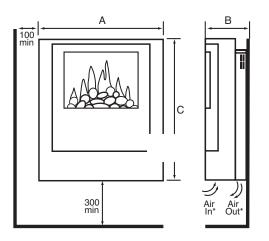
#### NOTES

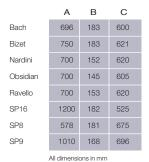
FS Free-standing WM Wall Mounting

- For effective performance of some fires, certain minimum clearance criteria must be applied. Whilst we endeavour to manufacture our fires within strict tolerances, we reserve the right to make changes to the manufacturing process without prior warning, therefore we recommend you measure the fire prior to undertaking any irrevocable work on a fireplace or surround.
- Range or model approved by BEAB or approval applied for at time of printing.
- † Please note: Used in an environment where background noise is very low, it may be possible to hear the fan which operates the flame effect. This is normal and should not be a cause for concern.
- \* 55mm depth applies to series K and onwards; before series K depth was 115mm (110mm for Wynford).
- \*\* NB. Allow 300mm clearance on both sides of the stove so that the doors can be opened fully.
  - See relevant product page for opening requirements

All dimensions are shown in millimetres. Please allow +/- 5mm tolerance.

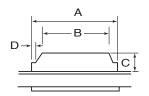
#### Detailed dimensions – Optiflame® wall mounted range



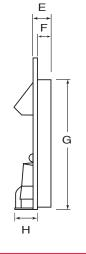


#### Detailed dimensions - Optiflame® and Opti-myst® electric inset fires









Adagio
Ashington
Aspen
Avola
Brookline
Carnevale
Cavendish
Chalbury
Charlotte
Chesford
Danesbury
Delius
Elda
Exbury
Gilmore
Horton
Longbourn
Loxley
Wynford
X1

Α	В	С	D	E	F	G	Н
390	344	55	10	95	55	555	130
390	344	55	10	80	55	555	116
390	344	55	10	75	55	555	107
390	344	55	10	70	55	555	107
405	310	160	N/A	230	160	537	170
390	344	55	10	95	55	555	106
405	310	160	N/A	230	160	537	170
390	344	55	10	80	55	555	110
405	310	160	N/A	220	160	550	170
405	310	160	N/A	230	160	537	170
390	344	55	10	70	55	555	115
390	344	55	10	75	55	555	125
390	344	55	10	70	55	555	107
390	338	70	26	89	70	544	134
390	344	55	10	95	55	555	110
390	344	55	10	75	55	555	115
395	340	60	16	127	67	540	180
390	338	70	26	89	70	544	134
390	344	55	10	70	55	555	100
390	338	70	26	83	70	544	128

All dimensions are shown in millimet Please allow +/\_ 5mm tolerance.

# Accessories

#### **ALTERNATIVE FUEL BEDS**

- SP8 log fuel bed available. Kit comprises a one-piece log fuel bed assembly.
   Part No. SP8001
- SP9 white pebble fuel bed available. Kit comprises plain fuel bed and set of large white pebbles.
   Part No. SP9001



SP8 with optional log fuel bed (part no. SP8001).



SP9 with optional pebble fuel bed (part no. SP9001).

#### **HEARTH PAD**

- Suitable for electric fires and electric stoves ONLY
- Slate effect finish
- Model no. HPD001
- Approximate dimensions: 15mm (H)

15mm (H) 800mm (W) 380mm (D)



#### STOVE PIPE

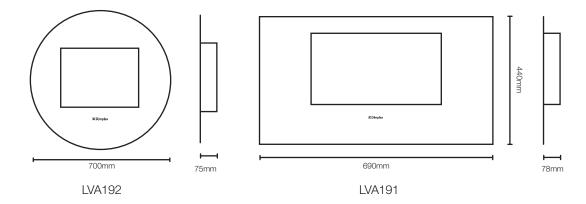
- Stove pipe kit compatible with Cadogan CGN20 Club CLB20L Rectory REC20R Springborne SBN20R Brayford BFD20R
- 'Slot together' construction allows for two different height/depth options#
- Part No. STP001
   See page 49 for stove pipe on fire



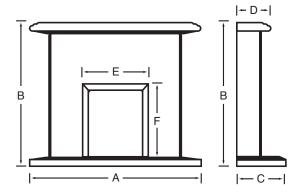


# Technical specification – Living Art fire

- 19" WXGA 16:9 aspect ratio TFT display in landscape format
- 1Gb compact flash card with video footage
- 8 ohm speaker set
- Adjustable sound level
- Effect only consumption is 160W



#### Surrounds



Surrounds	Model No.	Finish of surround	Finish of back panel	А	В	С	D	E	F	Weight of Surround
Holwell	GDS1A	Maple effect	Black back panel & hearth	1200	1120	402	278	432	559	43kg
Ashmore	GDS1	Mahogany effect	Cream back panel & hearth	1200	1120	402	278	432	559	43kg
Rockbourne	GDS3	Natural stone effect	Natural stone effect panel & hearth	1200	1080	350	253	432	559	48kg

All dimensions in mm

#### After Sales Service

If you require after sales service please visit www.dimplex.co.uk/customersupport

#### CE Mark

Our products carry the CE mark complying with European safety standards and the European Standard for electro magnetic compatibility.

#### British Electrotechnical Approvals Board BEAB Approved

The mark of the British Electrotechnical Approvals Board signifies that the appliance bearing it has been produced to the stringent safety requirements for domestic electrical appliances as laid down in BSEN60335.

All Dimplex electric fires are approved by BEAB or awaiting approval at time of printing.

#### Specifications

Dimplex policy is one of continuous improvement; the Company therefore reserves the right to alter specifications without notice. Although every care has been taken in the reproduction of product finishes in this brochure, the colour photographs and the flame effects should be taken only as a guide. The information contained in this brochure is correct at the time of printing. You are advised to consult your dealer before purchasing. For a list of stockists please visit www.dimplex.co.uk/stockists

#### The Dimplex Range

Dimplex offers the widest range of electric space and water heating products in the world – over 400 – to meet almost any heating need. In addition to this publication, we have a wide range of brochures for both domestic and commercial applications. Please visit our website for more information.



Range brochure



Heat pumps brochure



Solar heating brochure



Commercial brochure



Daytona towel rail brochure

For more information including details of stockists visit our website

www.dimplex.co.uk/fires



Dimplex, Millbrook House, Grange Drive, Hedge End, Southampton, SO30 2DF.

Selected surrounds featured in this brochure were supplied by the companies listed below. Any surround not listed is no longer available.

Horton HTN20BR Horton HTN20BL Wynford WYN20CH Wynford WYN20BR

Be Modern Group

Western Approach South Shields Tyne & Wear NE33 5QZ Telephone: 0191 455 3571 Elda ELD20 Horton HTN20CH

43 Holbeck Lane Holbeck, Leeds West Yorkshire LS11 9UL Telephone: 0113 244 0827

Aristocratic Designs

Adagio ADG20
Adagio ADG20BR
Chalbury CHB20BR
Chalbury CHB20CH
Danesbury
Brass DAN20BR
Exbury EBY15
Loxley LXY15

Aspen ASP20
Danesbury
Black DAN20BL
Delius DLS20

DAN20BL Chesford CSD2
DLS20 Danesbury Antiqu
Brass DAN2

Allwood Fireplaces Ltd OER

Radnor Park Trading estate Back Lane Congleton CW12 4XJ

Units 3-4

Telephone: 01260 298868 Fax: 01260 298830 Carnevale CNV20
Cavendish CSH20
Chesford CSD20
Danesbury Antique
Brass DAN20AB
X1 Black X1B

Fireplace Works
Normacot Road
Longton, Stoke on Trent
Staffordshire ST3 1PN
Telephone: 01782 319350
Fax: 01782 593479
www.oerfireplaces.com

JRG Group
3 Crompton Way
North Newmoor Ind. Estate
Irvine, Ayrshire KA11 4HU
Tel: 0871 200 8080
Fax: 01294 211222
www.jrggroup.com

Selected furniture supplied by BoConcept, Bournemouth / The Furnishing Place, Maidenhead / David Mack, Bournemouth / David Phipps, Dorset / Quality Pine, Bournemouth / Furniture Village.

Dimplex is a Registered Trade Mark in the United Kingdom.

All Optiflame fires are protected by patent nos GB2230335, AU621713, USA4965707, IE63651 and NZ232435.

Opti-myst effect has multiple worldwide patents pending.

All the products shown in this brochure are protected by intellectual property rights owned by Dimplex or members of the Glen Dimplex Group on an international basis.

The Glen Dimplex Group of Companies will actively protect these rights.

Dimplex

All rights reserved. Material contained in this publication may not be reproduced in whole or in part, without prior permission in writing of Dimplex.

